



For listing of worldwide dealers please visit our website www.tigemarine.com Info@tigermarine.com







TIGER MARINE BOAT OWNER'S EVENTS AND COMMUNITY

CONTENT

WHY TIGER MARINE BOATS ?

TOPLINE

PROLINE

SPORTLINE

PROTENDER

OPEN

TENDER

PHOTO GALLERY

WHY TIGER MARINE BOATS

LARGE INDUSTRIAL FACILITY

Our renovated factory, built on 5000 Sq. meters with a new management building and 95 high technical skilled workers and 5 engineers.

Have two large hangers one for Fiberglass production and the second for inflatable assembly.

Located 50Km from Cairo airport, 80 Km from Suez port and 200Km from Alexandria port.







ANNIVERSARY

TUBES WELDING TECHNOLOGY

All our tubes made in Valmex fabric are built with the latest technology of the thermo-bonding, which eliminates the old fashioned gluing method still used by some manufacturers. All our seams are indestructible and very reliable with superior finish quality.

With more than 20 years' experience in heat welding machines we are offering a high quality boats with a real seams warrantee.

INTERNATIONAL DISTRIBUTION AND DEALERS NETWORK

Tiger Marine boats are exported all over the world through our worldwide network of authorized distributors and dealers; you can easily find your Tiger Marine boat at your nearest dealer in your country. Just click on our website and visit our dealer's page to find your nearest dealer.

LONG EXPERIENCE

Tiger Marine boats are in the market since 1996 which means 26 years of experience in the inflatable boats manufacturing techniques. This experience has reflected to our customers with a superior quality and performance boats.



ALL EUROPEAN PARTS

Tiger Marine boats are built with the best parts in the market, made by the best European manufacturers and complies with CE regulations. This is the only way to ensure the greatest guality of the parts and for the customer to receive the best boat for the value.





STANDARDS AND APPROVALS

Tiger Marine boats are built according to the requirements of the international standards ISO-6185, ISO12217 European directive for recreational crafts 2013/53/EU. Our boats are certified by IMCI (International Marine Certification Institute) and RINA. In addition to the ISO9001 (International standard for guality management systems). All this will help us ensure that customers consistently receive quality boats.



TOP GRADE FABRICS

Tiger Marine boats are built with the best inflatable boats fabrics.

10041-015

- 1- VALMEX : PVC based fabrics made by Mehler TexNologies company from Germany.
- 2- ORCA : CSM (Hypalon) fabrics made by Pennel and Flippo from France.
- 3- SPRADLING : New fabrics from the world leader manufacturer for leather fabrics used in all Tiger Marine boats upholstery.

CONTINUES MODELS IMPROVMENTS

With more than 26th years of experience we are able to maintain a high level of modifications and improvements for our models. With a non- stop developments in our boats in order to reflect the best and the latest designs update on each model.



TopLine 650 history

WIDE RANGE OF MODELS With 27 models in our range of boats now, we cover all requirements for most of our customers We offer a wide range of color schemes for the tubes, GRP and upholstery to cover all your needs and taste





VALUE FOR MONEY

Tiger Marine boats have achieved the difficult formula, which means raising the quality very much and offering a very attractive price for this quality.

This equation has put Tiger Marine boats in a unique location in the market and make it one of the best companies in the world for the VALUE FOR MONEY.

The Ideal Family Cruiser

TOPLINE 850 TL - 650 TL - 600 TL

Standard Features 850 TL

- * Built-in Cabin with full cushions
- * Large rear seat
- * Cabin ambient blue led lights
- * Two side windows and one top window
- * Built-in toilet box with cover Toilet is not included. * Fiberglass rollbar * Sliding door with lock * 100 Liter Fuel tank
- * Fiberglass rollbar
- * Standup driving seat with rear seat
- * Ambient blue lights in driver seat
- * 280 Liter fuel tank
- * Full size bow sundeck with cushions
- * Fiberglass bow step with windlass hatch windlass is not included
- * Swimming platforms with stainless steel rails single engine only
- * Automatic electric bilge pump * Deck self-drain system

650 TL

- * Center console with front seat
- * Large rear seat
- * Normal / Standup driving seat
- with rear seat with new standup mechanism

- * Built-in large fiberglass bow step with roller
- * Ambient blue led light in seat and console
- * Swimming platforms with stainless steel rails
- * Front removable sundeck
- * Rear removable sundeck
- * 4 cup holders
- * Electric bilge pump
- * Deck self-drain system

600 TL

- * Side console with front seat
- * Large rear seat
- * Double driving seat with new standup mechanism
- * Fiberglass rollbar
- * Rear removable sundeck
- * Bow removable sundeck
- * Pop-up cleats
- * 4 cup holders
- * Fiberglass bow step with cleat
- * 100 Liter fuel tank
- * Swimming platforms with stainless steel rails
- * Ambient blue led lights in seat and console
- * Electric bilge pump
- * Deck self drain system

Optional Features

- * Fresh water shower system
- * Stainless steel bimini top * Hinged aluminum rollbar
- * Boat cover
- * Removable table
- * Electric toilet system
- * Navigation lights
- * Electric windlass with anchor and ropes
- * S.S. ladder

- * Battery switch
- * Hydraulic steering system

* Fresh water shower system

- * Stainless steel bimini top
- * Boat cover

- * Electric outlet socket
- * Music system
- * Foam teak parts
- * Fishing rod holders
- * Cup holders with lights

* Hinged aluminum rollbar

- * Removable table
- * Navigation lights
- * S.S. ladder
- * Electric outlet socket
- * Music system
- * Foam teak parts
- * Battery switch
- * Fishing rod holders
- * Cup holders with lights
- * Retractable ski pole

- * Fresh water shower system * Stainless steel bimini top
- * Hinged aluminum rollbar
- * Boat cover
- * Removable table
- * Navigation lights
- * S.S. ladder
- * Electric outlet socket
- * Music system
- * Foam teak parts
- * Fishing rod holders * Battery switch


* Cup holders with lights

* Retractable ski pole




















Your Choice of Performance

PROLINE 740 PL - 620 PL - 550 PL

Standard Features 740 PL

- * Center console with front seat
- * Normal / Standup driving seat with rear
- seat with new mechanism for standup position
- * 280 Liter fuel tank
- * Large stern seat
- * Stern seat extension to full size
- * Stern side step for swimming platforms
- * Ambient blue led light in seat and console
- * Swimming platforms with stainless steel rails
- * Removable bow sundeck extension
- * Rear removable sundeck
- * Fiberglass bow step
- * Automatic electric bilge pump with electric panel
- * Deck self-drain system
- * 4 cup holders
- * Cleats

620 PL

- * Center console with front seat
- * Normal / Standup driving seat with new
- mechanism for standup position ,
- with foldable back table
- * Large stern seat
- * Stern seat extension to full size
- * 100 Liter fuel tank
- * Ambient blue led light in seat and console
- * Stern step for swimming platforms
- * Swimming platforms with stainless steel rails * Cleats
- * Front removable Sundeck
- * Fiberglass bow step
- * Electric bilge pump with electric panel
- * Deck self-drain system
- * 4 cup holders
- * Cleats

550 PL


- * Center console with front seat
- * Double driving seat
- * 75 Liter fuel tank
- * Large stern seat
- * Swimming platforms
- * Front removable Sundeck
- * Fiberglass bow step
- * Electric bilge pump with electric panel
- * Deck self-drain system

Optional Features

- * Fresh water shower system
- * Stainless steel bimini top
- * Boat cover
- * Removable stern table
- * Navigation lights
- * S.S. ladder
- * Music system
- * Foam teak parts
- * Fishing rod holders
- * Cup holders with lights
- * Battery switch
- * Foldable Aluminum rollbar with bimini top
- * Aluminum T-top with fiberglass top
- * Hydraulic steering system
- * Removable Ski pole

- * Fresh water shower system
- * Stainless steel bimini top
- * Boat cover
- * Navigation lights * S.S. ladder
- * Music system
- * Foam teak parts
- * Fishing rod holders
- * Cup holders with lights
- * Battery switch
- * Foldable Aluminum rollbar with bimini top
- * Aluminum T-top with fiberglass top
- * Electric outlet socket
- * Hydraulic steering system
- * Retractable Ski pole

- * Fresh water shower system
- * Stainless steel bimini top
- * Boat cover
- * Removable stern table
- * Navigation lights
- * S.S. ladder
- * Music system
- * Foam teak parts
- * Fishing rod holders
- * Cup holders with lights
- * Battery switch
- * Foldable Aluminum rollbar
- with bimini top
- * Aluminum T-top with fiberglass top
- * Hydraulic steering system








620 PL

























The Sporty Elegance

SPORTLINE

520 SL - 480 SL - 440 SL

Standard Features

- * Side console with front seat
- * Full size rear seat
- * 75 Liter fuel tank (520SL & 480SL)
- * 42 Liter fuel tank (440SL)
- * Ambient blue led light in console
- * Swimming platforms
- * Bow removable sundeck
- * Fiberglass bow step with cleat
- * Electric bilge pump with electric panel
- * Deck self-drain system
- * Cup holders
- * Side cleats
- * Deck self- drain system

Optional Features

- * Fresh water shower system
- * Stainless steel bimini top
- * Boat cover
- * Navigation lights
- * S.S. ladder
- * Music system
- * Foam teak parts
- * Fishing rod holders
- * Cup holders with lights
- * Battery switch
- * Retractable ski pole
- * Aluminum rollbar
- * Electric outlet socket
- * Hydraulic steering system* Mechanical steering system











480 SL

























The Elegance You Deserve

and the second

- -----

00

Deema SOUTHAMPTON

PROTENDER

400 PT - 370 PT - 340 PT

Standard Features

- * Side console Hinged
- * Sundeck with cushions
- * Rear driving seat * Built -in middle seat with storage pocket
- * Stern cooler box compartment with self- drain outlet
- * Bow locker storage
- * Fuel tank compartment
- * Bow side seat with storage compartment (400PT) * Bow Step with navigation lights and cleat

- * Pop-up cleats
 * Navigation lights on bow step
 * Electric bilge pump

Optional Features

- * Fuel tank 45 Liter
- * Hydraulic steering system
 * Mechanical steering system
 * S.S ladder
- * Boat cover
- * Electric outlet socket
- * Foam teak parts
- * Pop up ski pole * Deck led lights
- * Battery switch
- * Side mount engine remote controller

<u>400 PT - 370 PT - 340 PT</u>



 \leftrightarrow

₹ 4.00 m 2.00 m 48 cm





370 PT - 340 PT

45 LT 300 kg

70

370 PT	↔ 2.75 m	¢	,0*	Ť) 3	Shaft	ED		હે 250 kg
(\mathbf{r})	3.75 m	2.00 m	48 CM	Э	3	L	60	45 L I	250 Kg
	\leftrightarrow	1	ď					🕅 max	å
\bigcirc		¥	,~	n		Congana	□□□max	∠) max	W
34(3.40 m	¥ 1.90 m	46 cm	4	3	6		45 LT	180 kg









Any Where Any Tir

OPEN 850 OP - 650 OP - 600 OP

Standard Features 850 OP

- * Center console with electric toilet * Standup driving seat with rear seat * 280 Liter fuel tank

- * Large U- shape stern seats * Ambient blue led light in driving seat
- * Swimming platforms for single engine only
- * Bow U-shape seat with removable sundeck
- * Rear removable sundeck
- * Large fiberglass bow step with windlass ready * Automatic electric bilge pump with electric panel

- * Deck self-drain system * Tube side steps with handle and cleat

650 OP - 600 OP

- * Large center console (650OP) , Medium center console (600OP)
- * Normal / Standup driving seat
- * Rear seat
- * 75 Liter fuel tank
- * Tube side steps with handle and cleat
- * Swimming platforms
- * Fiberglass bow step
- * Electric bilge pump with electric panel
- * Deck self-drain system

Optional Features

- * Fresh water shower system
- * Stainless steel bimini top
- * Boat cover

SUZUKI

- * Removable table
- * Navigation lights
- * S.S. ladder
- * Music system
- * Foam teak parts * Fishing rod holders

- * Cup holders with lights * Battery switch * Foldable Aluminum rollbar with bir * Aluminum T-top
- * Electric outlet socket
- * Electric windlass
- * Deck led lights
- * Removable ski pole

- * Fresh water shower system
- * Stainless steel bimini top
- * Boat cover
- * Removable table
- * Navigation lights

- * Removable ski pole
- * Electric outlet socket
- * Removable sundeck

- * S.S. ladder * Music system * Foam teak parts * Fishing rod holders
- * Cup holders with lights
- Battery switch
- * Foldable Aluminum rollbar with bimini to
- * Aluminum T-top







<u>650 OP - 600 OP</u>





150

100 LT 750 kg







6.50 m 2.55 m 75 cm 14 6 XL

6.00 m 2.40 m 56 cm 12

6

150 75 LT 550 kg









Living The Good Life

manual and

MERCURY

1111

щи

1111

imas Jeveniero

TENDER

P. P. Sug

360 T - 310 T - 280 T - 260 T - 240 T

- Contraction

the fit was

Standard Features

* Stainless steel 4 suspension rings * Bench seat * Bow compartment (all except 240 & 260) * Two oars with oar locks

Extra Options

* Jockey console (360T)

* Extra bench

* Foam teak package

360 T - 310 T - 280 T









360	\top

3

Shaft

S

HP_{max} 30

🕅 _{тах} 🙆 N/A 110 kg

 \leftrightarrow

 ↔
 ↓
 ↓
 ↓

 000
 3.60 m
 1.80 m
 45 cm
 6

310 T	↔ 3.10 m		0 43 cm		⇒ 3	Shaft S	印 _{max} 20	⊠ _{max} N/A	ů 75 kg
280 T	↔ 2.80 m	↓ 1.60 m		† 4	3	Shaft S	印 _{max} 15	₿ _{max} N/A	å 65 kg

260 T - 240 T

260 T / 240 T





,O^r Shaffi HIImax 🕅 max 💩 3 S 10 N/A 55 kg \square 50 kg 3 10 N/A

PHOTO GALLERY





























